MERRITT ULTRA OPERATOR CHAIR SYSTEMS

J.R.MERRITT CONTROLS

FORMERLY SV1C

The MERRITT ULTRA consists of a rigid, heavy duty construction and oversized consoles to house a multitude of joysticks, controllers, and pilot devices.

FEATURES

- Rotating or fixed base with customizable, oversized consoles
- Heavy-duty steel construction with beige powder coat finish
- A range of seat adjustments for positioning flexibility
- Vertical adjustable, console-mounted armrests
- Mechanical or pneumatic suspension









ADJUSTABILITY BASE OPTIONS

SEATING PG 5

SEAT TYPES
SEAT ADD-ONS

FOOT RESTS & FLOOR SLIDES PG 7

FOOT RESTS FOOT PEDALS FLOOR SLIDES SUSPENSION PG 4

SUSPENSION OPTIONS

CONSOLES

CONSOLE SIZES
CONSOLE OPTIONS

SPECIFICATIONS

CONSOLE LAYOUTS

DIMENSIONS

JRMERRITT.COM | 1-800-333-5762

PG 6

PG8



STANDARD OPTIONAL

1 ARMRESTS

Features vertical adjustable console-mounted armrests.

2 BACKREST

Seat backrest reclines backward & folds forward.

3 HEADREST

Features tilt & height adjustment.

4 SEAT SLIDE

Seat slides forward and backward independently of control consoles.

5 CONSOLES

Fixed, oversized consoles with flat or forward sloping covers. Optional console slide adjustment available.

6 ROTATION

Optional system rotation up to 270°. Available with pin lock or friction brake locking.

7 SUSPENSION

Mechanical or pneumatic options available with height, weight compensation, & shock absorption adjustments.



BASE OPTIONS

OR

ROTATING BASE

Entire system rotates up to 270 degrees



FIXED BASE

Fixed system with no rotation



ROTATING BASE TYPE



Accommodates up to 150 terminal blocks

FIXED BASE TYPE



ROTATION TYPE

OR



FRICTION BRAKE

System holds throughout 270° of travel.



PIN LOCK

4 locking positions (every 90°).

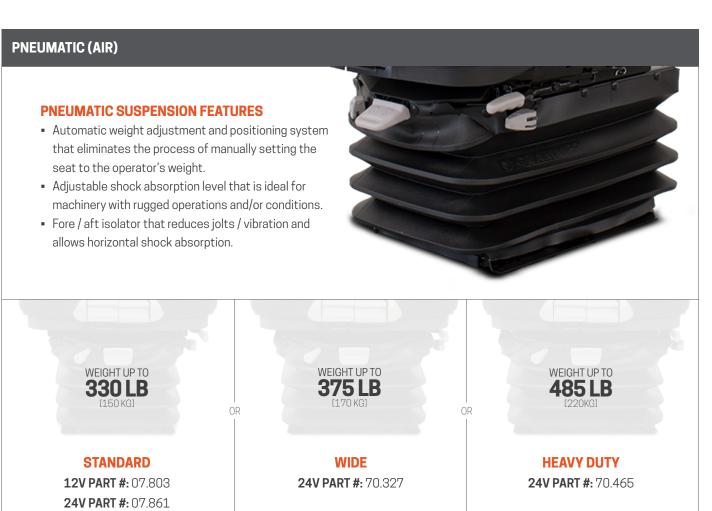
Positions can be customized to your specifications.



with friction brake rotation and optional 2-piece footrests









ACTIMO SEAT

STANDARD FEATURES

- Ultra-tough velour or vinyl upholstery
- High backrest for optimum back and side support
- Contoured cushion design for increased comfort
- Field replaceable cushions (backrest and seat)
- Document pouch



VELOUR PART #: 07.942



VINYL PART #: 07.961

ADJUSTMENT FEATURES



BACKREST RECLINE & COLLAPSE

Features 80° backrest recline adjustable in 2° increments & the ability to fold forward for transportation and service.



HORIZONTAL SEAT SLIDE

8" of horizontal forward & backward seat movement. 16" of slide travel available as option below.



LUMBAR SUPPORT

Mechanically controlled lumbar support that adjusts the curvature & height of the backrest cushion.



SEAT CUSHION DEPTH & TILT

Adjusts forward 2.4" in 5 increments. Also tilts 3° - 11° in 4 increments to reduce thigh pressure.



SEAT OPTIONS



ADJUSTABLE HEADREST

(VELOUR) PART #: 07.693 (VINYL) PART #: 07.964



ADDITIONAL SEAT SLIDE (16")

PART #: 07.751



OPERATOR PRESENCE SWITCH

(12V) PART #: 70.245 **(24V) PART #:** 70.244



LAP SEAT BELT

PART #: 12.020



SEAT-MOUNTED ARMRESTS*

(LEFT-HAND) PART #: 07.711 (RIGHT-HAND) PART #: 07.712

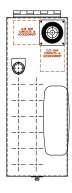


LAP SEAT BELT WITH ELECTRICAL CONTACT

PART #: 12.015




CONSOLES WIDTH



9"


Allows for 13 devices & 1 joystick



OR

12.5"

Allows for 24 devices & 1 joystick or 22 devices & 2 (1-axis) joysticks




OR

OR

13.5"

Allows for 27 devices & 1 joystick or 23 devices & 2 joysticks



15"

Allows for 33 devices & 1 joystick or 31 devices & 2 joysticks

*22 mm pilot devices available upon request

CONSOLES OPTIONS

JOYSTICKS & CONTROLLERS

- Multi-Axis Joysticks
- Single Axis Controllers
- Rotary Switches See the full range at irmerritt.com



30.5 MM* PILOT DEVICES

- Push Buttons
- Illuminated Push Buttons
- E-Stops
- Selector Switches
- Indicator Lights
- Alarms / Buzzers





LOUVERS

Plastic louvers for console ventilation



SLIDING CONSOLES

Forward & backward horizontal console slide adjustment



SLOPED COVERS

Forward sloped console covers (13.5" or 15" only)



STAINLESS COVERS

Stainless steel console covers for marine applications

FOOT & FLOOR SLIDES



FOOTRESTS





2-PIECE FIXED

Two diamond plate, fixed footrests that rotate with system

1-PIECE FIXED

Platform-style, diamond plate footrest that rotates with system

FOOT PEDALS

J.R. Merritt heavy-duty foot pedals are designed with rugged, sealed construction, and are suitable for precise control in high duty cycle applications.

Available in:

- Proportional
- Step
- On/Off



OR

Step or proportional control. Learn more at **jrmerritt.com**

FP1



FP7

On/off control
Learn more at **jrmerritt.com**

FLOOR SLIDES

*Custom length floor slides available upon request



24" (STANDARD)

Floor slide with 24" travel and 24VDC solenoid lock

Floor slides can optimize installation space and provide improved usability for various operational tasks. J.R. Merritt Controls floor slides are stainless steel and feature quick release adjustment that allow for slide operation while seated.

Standard features:

- 24" of slide travel*
- 24VDC solenoid lock



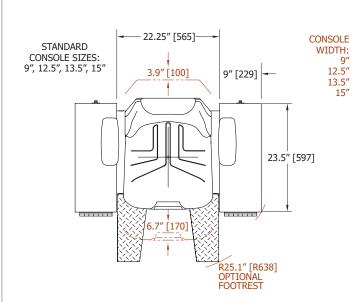
ADJUSTMENT

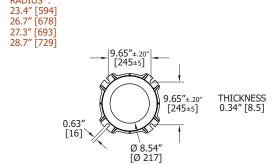
DIMENSION

STANDARD

DIMENSION

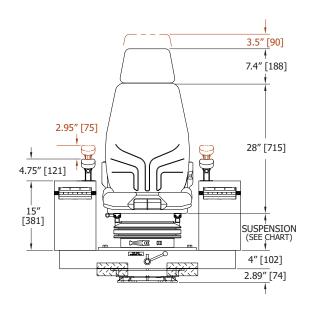
DIMENSIONS | MERRITT ULTRA WITH FLAT CONSOLES

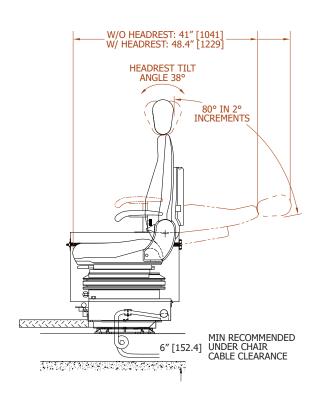




MAX TURNING

RADIUS*:





*ONLY APPLIES TO MODELS WITH ROTATING BASE

Suspension	1st Position	2nd Position	3rd Position	4th Position	
3-Step Mechanical	6.1" [156]	7.3" [186]	8.5" [216]		
4-Step Mechanical	5.4" [137]	6.6" [167]	7.8" [197]	8.6" [217]	
Pneumatic (Air)	Auto to 7.2" [183] / Adjust +3.2" [80], -0.0" [0]				

Suspension dimensions are subject to weight compensation adjustment. The above specifications are a generic representation of a custom built product and are for sales clarification only. Contact us if dimensions are critical or if a certified drawing is required.



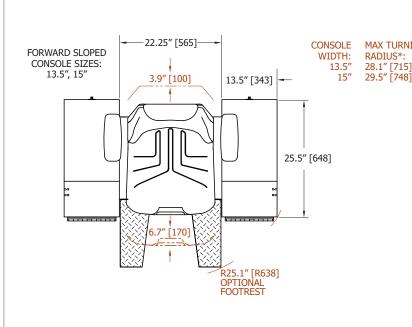
STANDARD

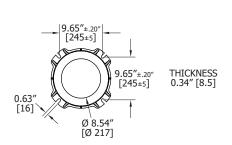
DIMENSION

ADJUSTMENT

DIMENSION

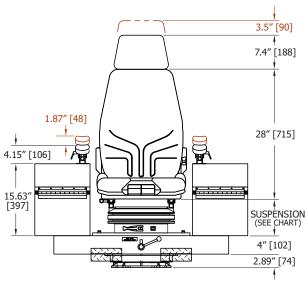
DIMENSIONS | MERRITT ULTRA WITH FORWARD SLOPED CONSOLES

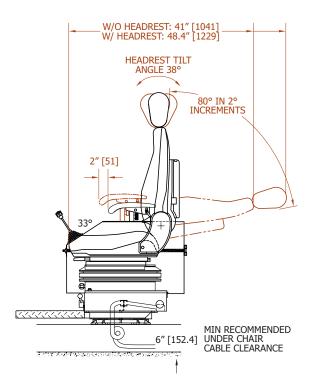




MAX TURNING

RADIUS*:



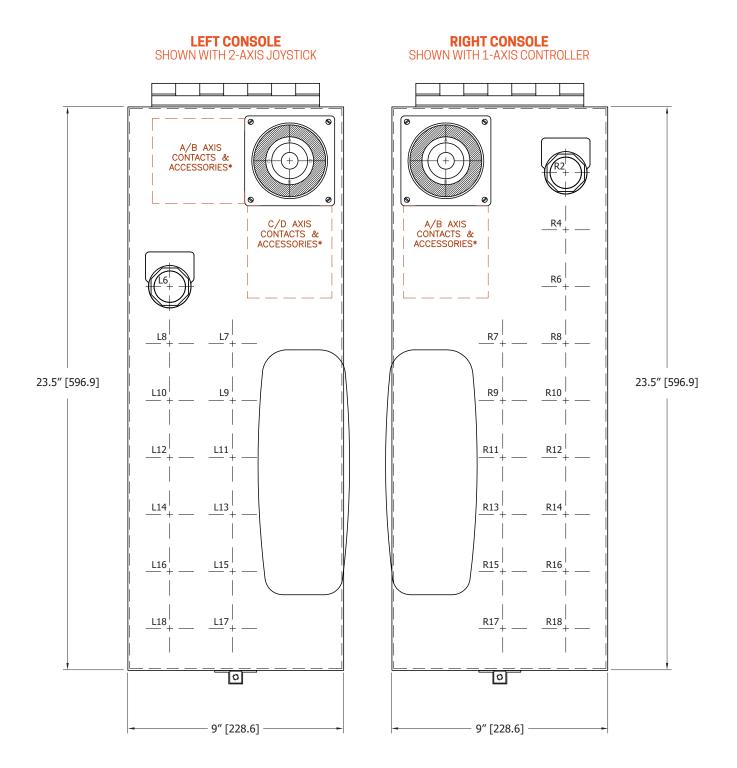


*ONLY APPLIES TO MODELS WITH ROTATING BASE

Suspension	1st Position	2nd Position	3rd Position	4th Position	
3-Step Mechanical	6.1" [156]	7.3" [186]	8.5" [216]		
4-Step Mechanical	5.4" [137]	6.6" [167]	7.8" [197]	8.6" [217]	
Pneumatic (Air)	Auto to 7.2" [183] / Adjust +3.2" [80], -0.0" [0]				

Suspension dimensions are subject to weight compensation adjustment. The above specifications are a generic representation of a custom built product and are for sales clarification only. Contact us if dimensions are critical or if a certified drawing is required.



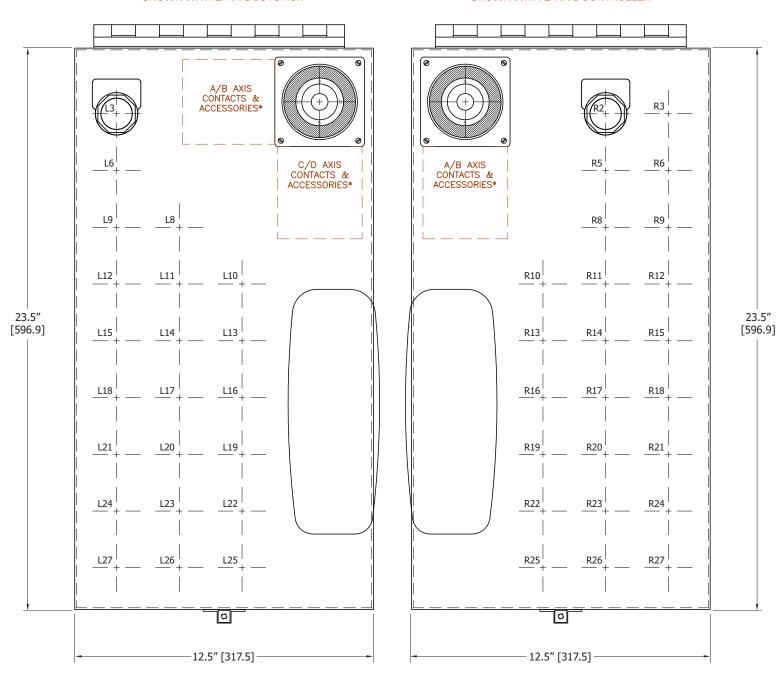


^{*}Outline represents joystick drive with 5 contact blocks or 2 contact blocks with a potentiometer or encoder



LEFT CONSOLE SHOWN WITH 2-AXIS JOYSTICK

RIGHT CONSOLE SHOWN WITH 1-AXIS CONTROLLER

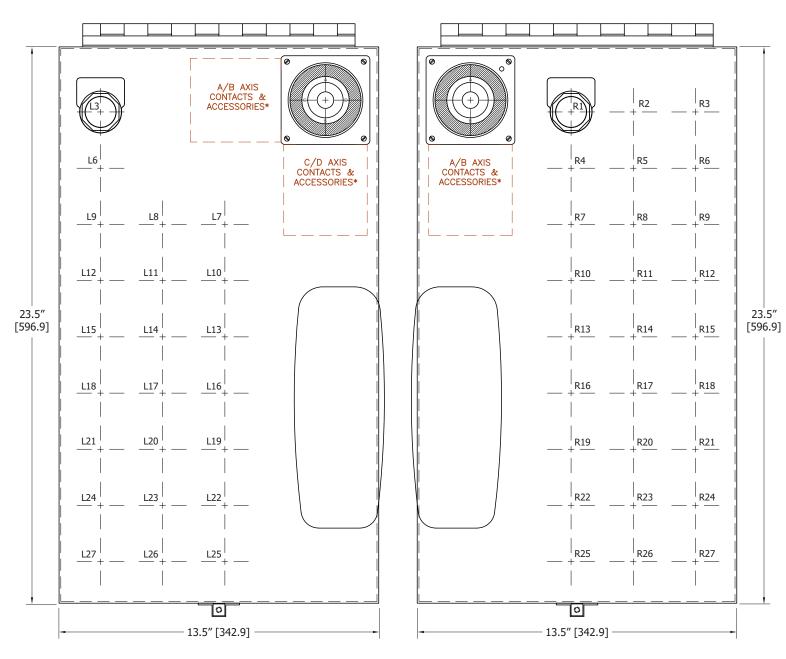


^{*}Outline represents joystick drive with 5 contact blocks or 2 contact blocks with a potentiometer or encoder



LEFT CONSOLE SHOWN WITH 2-AXIS JOYSTICK

RIGHT CONSOLE SHOWN WITH 1-AXIS CONTROLLER

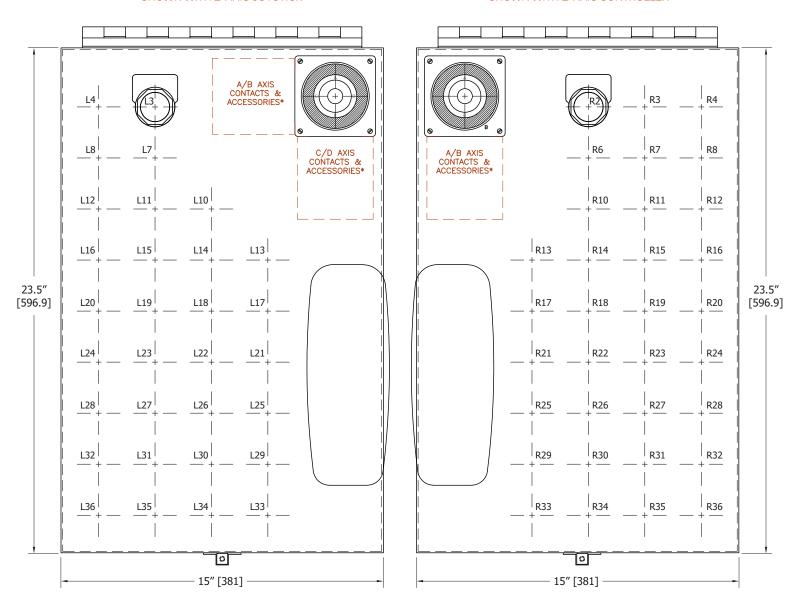


^{*}Outline represents joystick drive with 5 contact blocks or 2 contact blocks with a potentiometer or encoder



LEFT CONSOLE SHOWN WITH 2-AXIS JOYSTICK

RIGHT CONSOLE SHOWN WITH 1-AXIS CONTROLLER



^{*}Outline represents joystick drive with 5 contact blocks or 2 contact blocks with a potentiometer or encoder